



PHILADELPHIA, PA

±18,208sf END CAP FOR SUBLEASE





PHILADELPHIA, PA

18.208sf END CAP FOR SUBLEASE

CONTACT

SCOTT WEISS

sweiss@MSCretail.com 215.883.7396

JASON BOCK

jbock@MSCretail.com 215.883.7403

MICHAEL SALOVE

msalove@MSCretail.com 310.321.4123

JOIN THESE TENTANTS











PROPERTY DETAILS

- Well positioned in Center City Philadelphia along Girard Avenue (21,000 AADT)
- End cap opportunity with pylon space, ample parking and strong co-tenancy in the area
- Walking distance to the Girard Street entrance for the elevated Market-Frankford SEPTA rail line
- Population over 130,000 with Household incomes over \$65,000 and over 127,400 employees all within 1.5 miles

DEMOGRAPHICS

EST. POPULATION

.5 mi 12,739 | 1 mi 60,227 | 1.5 mi 133,569

TOTAL EMPLOYEES

.5 mi 4,021 | 1 mi 25,884 | 1.5 mi 127,432

EST. AVG HH INCOME

.5 mi \$48,834 | 1 mi \$55,526 | 5 mi \$65,214



PHILADELPHIA, PA

18,208sf END CAP FOR SUBLEASE

CONTACT

SCOTT WEISS

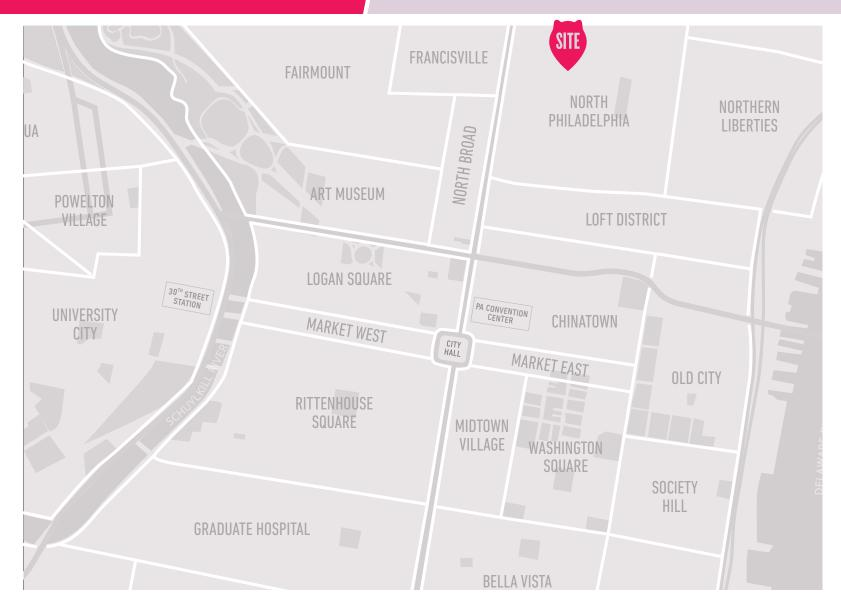
sweiss@MSCretail.com 215.883.7396

JASON BOCK

jbock@MSCretail.com 215.883.7403

MICHAEL SALOVE

msalove@MSCretail.com 310.321.4123





PHILADELPHIA, PA

SITE PLAN

CONTACT

SCOTT WEISS

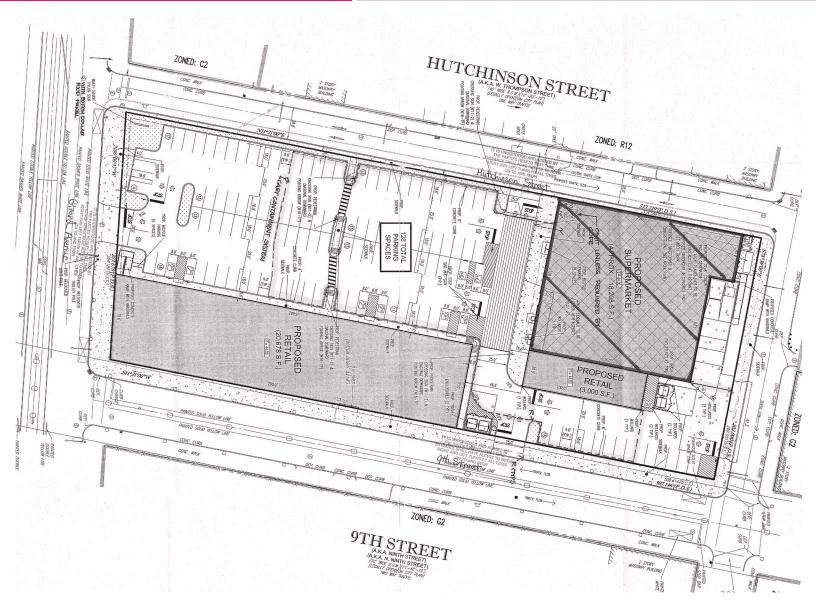
sweiss@MSCretail.com 215.883.7396

JASON BOCK

jbock@MSCretail.com 215.883.7403

MICHAEL SALOVE

msalove@MSCretail.com 310.321.4123





PHILADELPHIA, PA

FLOOR PLAN

CONTACT

SCOTT WEISS

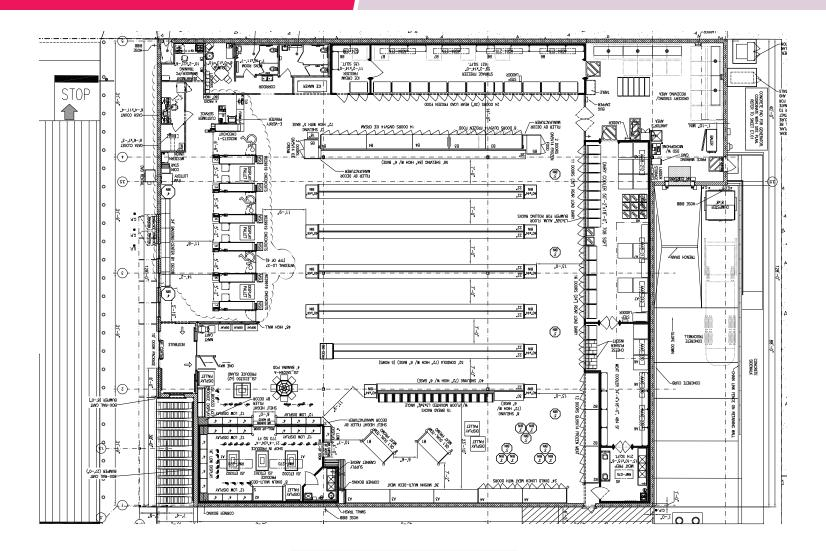
sweiss@MSCretail.com 215.883.7396

JASON BOCK

jbock@MSCretail.com 215.883.7403

MICHAEL SALOVE

msalove@MSCretail.com 310.321.4123



Note: All equipment within the store has been removed



PHILADELPHIA, PA

AERIAL

CONTACT

SCOTT WEISS

sweiss@MSCretail.com 215.883.7396

JASON BOCK

jbock@MSCretail.com 215.883.7403

MICHAEL SALOVE

msalove@MSCretail.com 310.321.4123

